# アンケート集計報告

フォーラム参加者 30 名にアンケートを実施(回答者数 12 名)

1. Overall Evaluation of the Forum

Evaluation	%
Satisfactory	100
Somewhat satisfactory	0
Somewhat unsatisfactory	0
Unsatisfactory	0



2. Evaluation of the Quality of the Forum as compared with your expectation

Evaluation	%		
Higher than expected	50	As high as	Higher than
As high as expected	50	expected 50%	expected 50%
As low as expected	0		
lower than expected	0		

3. Were the topics timely and relevant to the issues of the day?

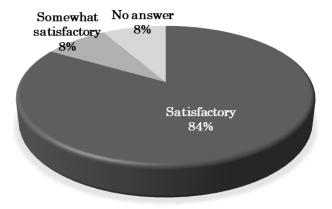
Evaluation	%
Agree	100
Somewhat agree	0
Somewhat disagree	0
Disagree	0



### 4. Session by Session Evaluation.

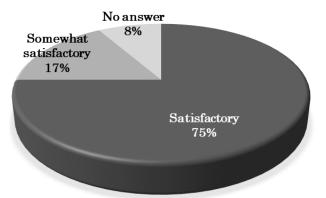
#### Session 1

Evaluation	%
Satisfactory	84
Somewhat satisfactory	8
Somewhat unsatisfactory	0
Unsatisfactory	0
No answer	8



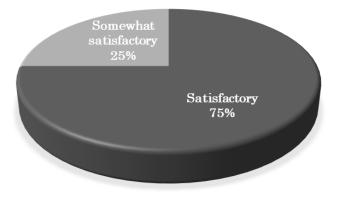
## Session 2

Evaluation	%
Satisfactory	75
Somewhat satisfactory	17
Somewhat unsatisfactory	0
Unsatisfactory	0
No answer	8



### Session 3

Evaluation	%
Satisfactory	75
Somewhat satisfactory	25
Somewhat unsatisfactory	0
Unsatisfactory	0
No answer	0



5. Were today's discussions useful for your work/research?

Evaluation	%	4 useful 8%
Useful	84	
Somewhat useful	8	
Somewhat useless	0	
Useless	0	84%
No answer	8	

- 6. Any other comments/suggestions are appreciated.
  - Thank you for this perfect organization!
  - Keep up the good work!
  - Involve UK, German in a Forum.

You are:		
Affiliation	%	
Business person	42	Others 33% Business person
University teacher	0	42%
Researcher	8	
Student	0	Government official Researcher 8%
Media	0	17%
Government official	17	
Others	33	

「Others」の回答

• Lawyer, Co-organizer, Aspen researcher