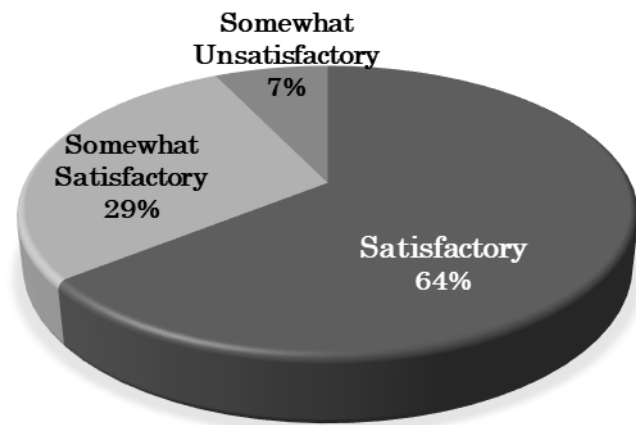


## アンケート集計

フォーラム参加者にアンケートを実施（回答者数 14 名）

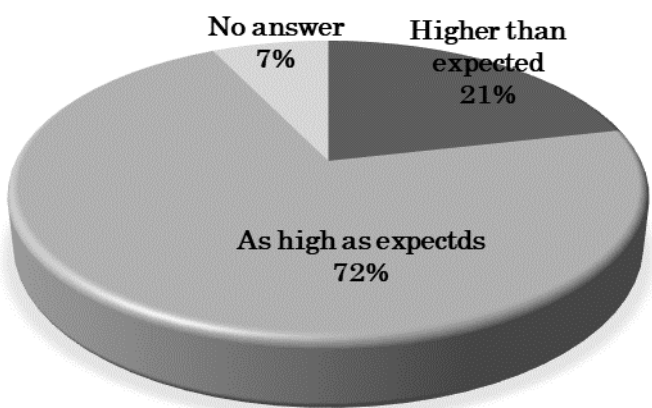
### 1. Overall Evaluation of the Public Symposium.

Evaluation	%
Satisfactory	64%
Somewhat Satisfactory	29%
Somewhat Unsatisfactory	7%
Unsatisfactory	0%



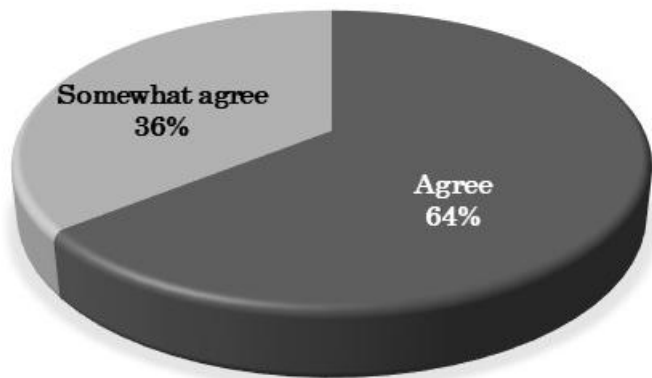
### 2. Evaluation of the Quality of the Symposium as compared with your expectation.

Evaluation	%
Higher than expected	21%
As high as expecteds	72%
As low as expected	0%
Lower than expected	0%
No answer	7%



3. Topics were timely and relevant to the issues of the day.

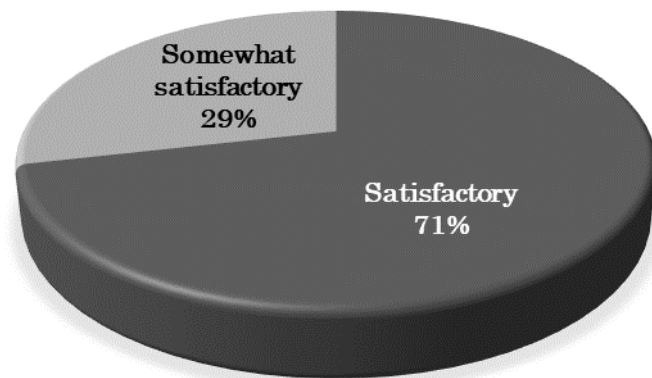
Evaluation	%
Agree	64%
Somewhat agree	36%
Somewhat disagree	0%
Disagree	0%



4. Session by Session Evaluation.

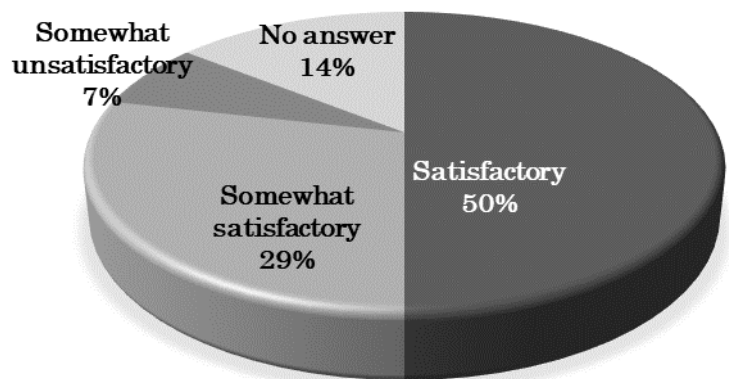
Session 1

Evaluation	%
Satisfactory	71%
Somewhat satisfactory	29%
Somewhat unsatisfactory	0%
Unsatisfactory	0%



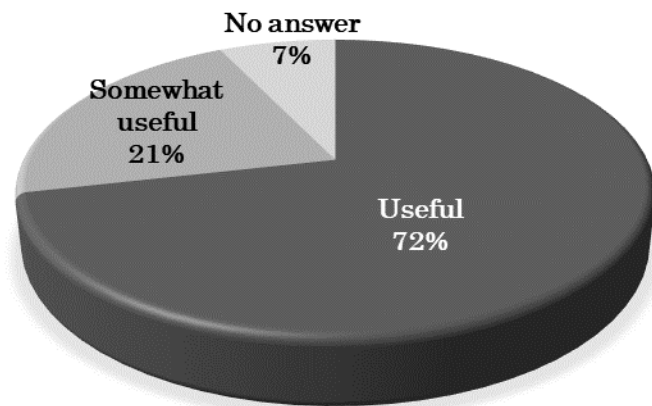
Session 2

Evaluation	%
Satisfactory	50%
Somewhat satisfactory	29%
Somewhat unsatisfactory	7%
Unsatisfactory	0%
No answer	14%



5. Were today's discussions useful for your work/research?

Evaluation	%
Useful	72%
Somewhat useful	21%
Somewhat useless	0%
Useless	0%
No answer	7%



6. Any other comments/suggestions are appreciated.

- Agenda a bit longer than expected but it is still on time.
- Somewhat useful

You are:

Evaluation	%
Business person	7%
University teacher	0%
Reserdher	7%
Student	0%
Government official	86%
Others	0%

