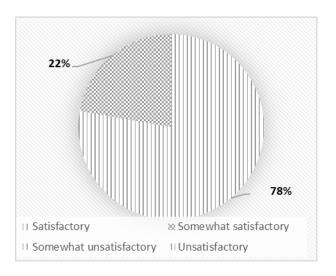
# Questionnaire Report

# Questionnaire survey was conducted on 60 audience (18 respondents)

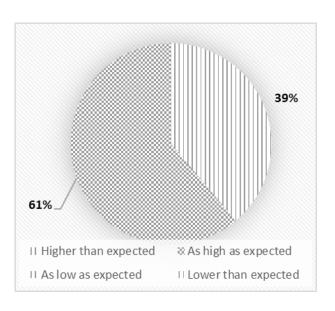
#### 1. Overall Evaluation of the Public Symposium

Evaluation	%
Satisfactory	78%
Somewhat satisfactory	22%
Somewhat unsatisfactory	0%
Unsatisfactory	0%



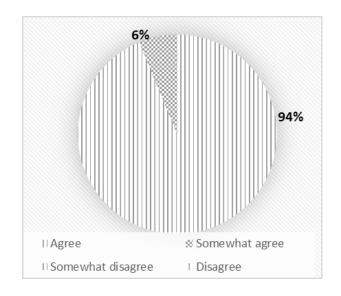
#### 2. Evaluation of the Quality of the Symposium as compared with your expectation

Evaluation	%
Higher than expected	39%
As high as expected	61%
As low as expected	0%
Lower than expected	0%



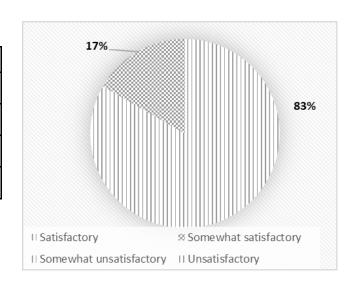
#### 3. Were the topics timely and relevant to the issues of the day?

Evaluation	%
Agree	94%
Somewhat agree	6%
Somewhat disagree	0%
Disagree	0%



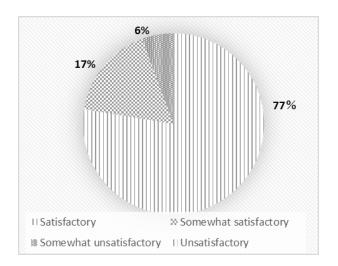
# 4. Session by Session Evaluation: PANEL 1

Evaluation	%
Satisfactory	83%
Somewhat satisfactory	17%
Somewhat unsatisfactory	0%
Unsatisfactory	0%



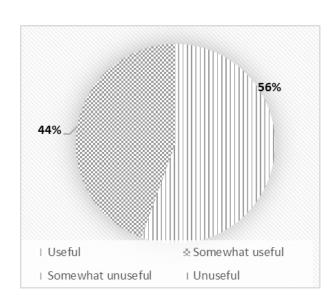
#### 5. Session by Session Evaluation: PANEL 2

Evaluation	%
Satisfactory	77%
Somewhat satisfactory	17%
Somewhat unsatisfactory	6%
Unsatisfactory	0%



# 6. Were today's discussions useful for your work/research?

Evaluation	%
Useful	56%
Somewhat useful	44%
Somewhat unuseful	0%
Unuseful	0%



#### 7. Any other comments/suggestions are appreciated.

- I'm not directly very active in the areas covered today, but they deepened my understanding of the issues involved, which gives me useful context going forward.
- Panel 2 seemed a little cluttered as the panelists gave us their insights on the two pillars, climate and trade, each of which was interesting, but they might not have achieved the best synergy.
- Are these sessions quarterly? Could they be? It would be of great benefit to students (college and high schoolers) thinking about the future and their contribution to changing possible disastrous outcomes. Thank you sincerely!!
- Very interesting discussions on Taiwan and US-Japan geo-economic strategy. Thank you very much for putting this conference together.

#### 8. You are (select all that apply):

Affiliaton	%
Business Person	28%
Researcher	28%
Student	17%
Government Official	5%
Researcher; Student	5%
Other (Governmental organization executive, NPO etc)	17%

